

1%

PRODUCT

VIEWS

BY TYPE

28%

31%

KEY NUMBERS

634,627 LEADS

FROM **SOUTHAUSTRALIA.COM** TO SA TOURISM OPERATORS WHICH IS **130%** ON LAST YEAR

89 ATDW LISTINGS RECEIVED AT LEAST 1,000 LEADS



43,732 CLICKS

TO BOOKING PLATFORMS



10,685 CLICKS

TO CALL



19,337 CLICKS

TO FMATI



560,873 CLICKS


TO OPERATOR WEBSITES



ON **ATDW** LISTINGS

WHICH IS **^276%**

ON LAST YEAR



Accommodation

Events

Food & Drink

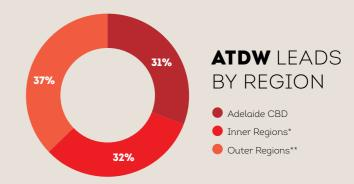
Tours

Other

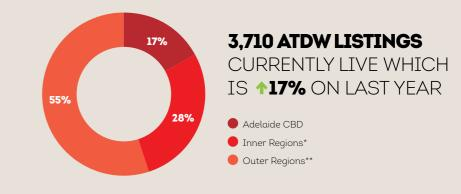
ATDW LEADS BY TYPE



ATDW LEADS BY REGION



ATDW LISTINGS BY REGION





*Inner Regions (Adelaide Hills, Barossa, Fleurieu Peninsula).

**Outer Regions (Clare Valley, Yorke Peninsula, Eyre Peninsula, Flinders Ranges & Outback, Kangaroo Island, Murray River, Lakes & Coorong, Riverland, Limestone Coast)

23%